Southern African Netherlands Chamber of Commerce Investment Seminar

Presentation by Mr M.V. Thindisa

Department of Agriculture, Forestry and Fisheries 14th November 2016



PRESENTATION OUTLINE

☐ Facts and figures about South Africa
☐ Economic Performance of the Agro-processing Sector
☐ Trade Patterns
☐ Agro-processing Investment Opportunities
☐ Value proposition
□ Conclusion

FACTS & FIGURES

ABOUT SOUTH AFRICA





COMMITTED TO IMPROVING THE STATE OF THE WORLD

Insight Report

The Global Competitiveness Report 2014–2015

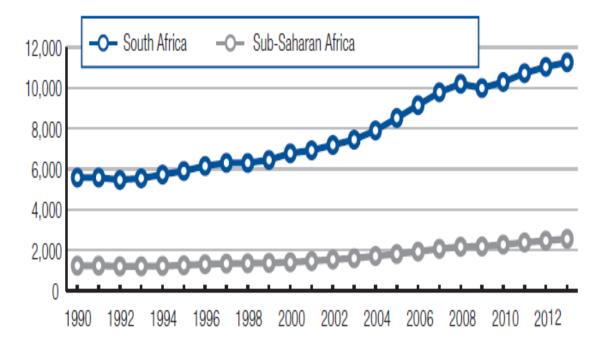


South Africa

Key indicators, 2013

Population (millions)	53.0
GDP (US\$ billions)	350.8
GDP per capita (US\$)	6,621
GDP (PPP) as share (%) of world total	0.69

GDP (PPP) per capita (int'l \$), 1990-2013

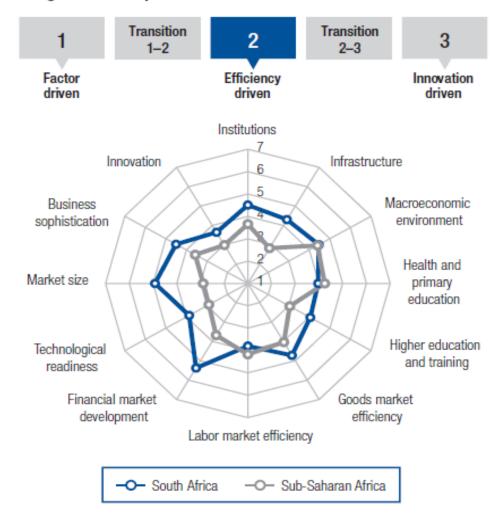




Global Competitiveness Index

	Rank (out of 144)	Score (1–7)
GCI 2014-2015	56	4.4
GCI 2013-2014 (out of 148)	53.	4.4
GCI 2012-2013 (out of 144)	52.	4.4
GCI 2011-2012 (out of 142)	50.	4.3
Basic requirements (40.0%)	89	4.3
Institutions	36.	4.5
Infrastructure	60.	4.3
Macroeconomic environment	89.	4.5
Health and primary education	132.	4.0
Efficiency enhancers (50.0%)	43	4.4
Higher education and training		
Goods market efficiency	32.	4.7
Labor market efficiency	113.	3.8
Financial market development	7.	5.4
Technological readiness	66.	3.9
Market size	25.	4.9
Innovation and sophistication factors (10.0%))37	4.1
Business sophistication	31.	4.5
	40	

Stage of development





ECONOMIC PERFORMANCE OF AGRO-PROCESSING SECTOR (2014)

Sector	GDP	Employment	Investment
Agriculture, forestry and fisheries	2,4%	5,4%	2.8%
Manufacturing sector	13,7%	8,7%	13,2%
Agro-processing	4,4%	3,5%	1,7%

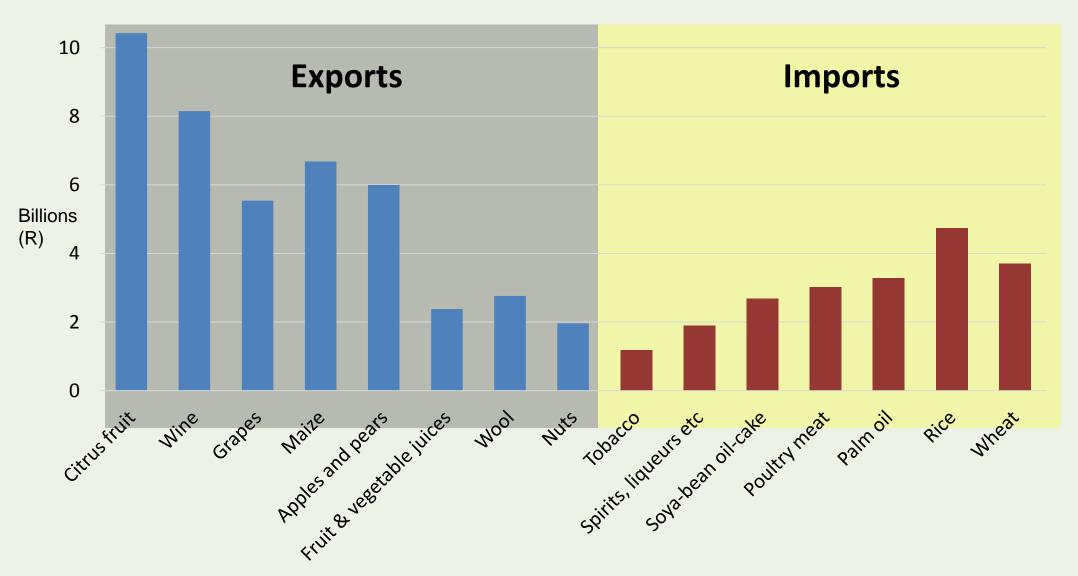
Source: StatsSA, 2014

RELATIVE PERFORMANCE OF THE AGRO-PROCESSING INDUSTRY

Manufacturing (2015)	% share it total	Employment ('000)	Contribution of industry ('000)
Food, beverages and tobacco	19.4	266	
Textiles, clothing and leather goods	10.5	144	565 (41.4%)
Wood and paper; publishing and printing	11.3	1 55	
Petroleum products, chemicals, and plastic	11.5	158	
Other non-metal mineral products	5.8	79	
Metals, machinery and equipment	22.7	312	

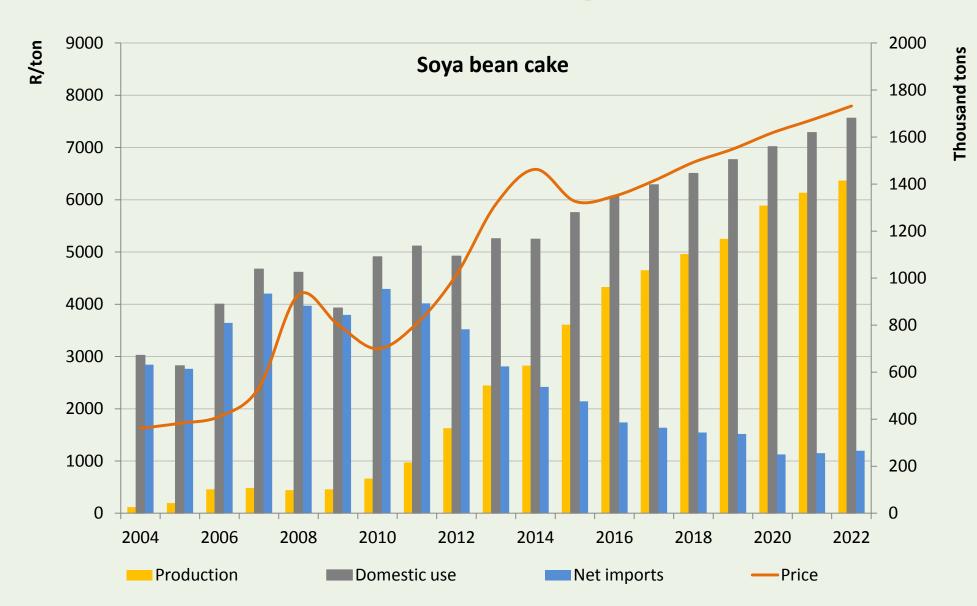


Source: Stats SA, 2015



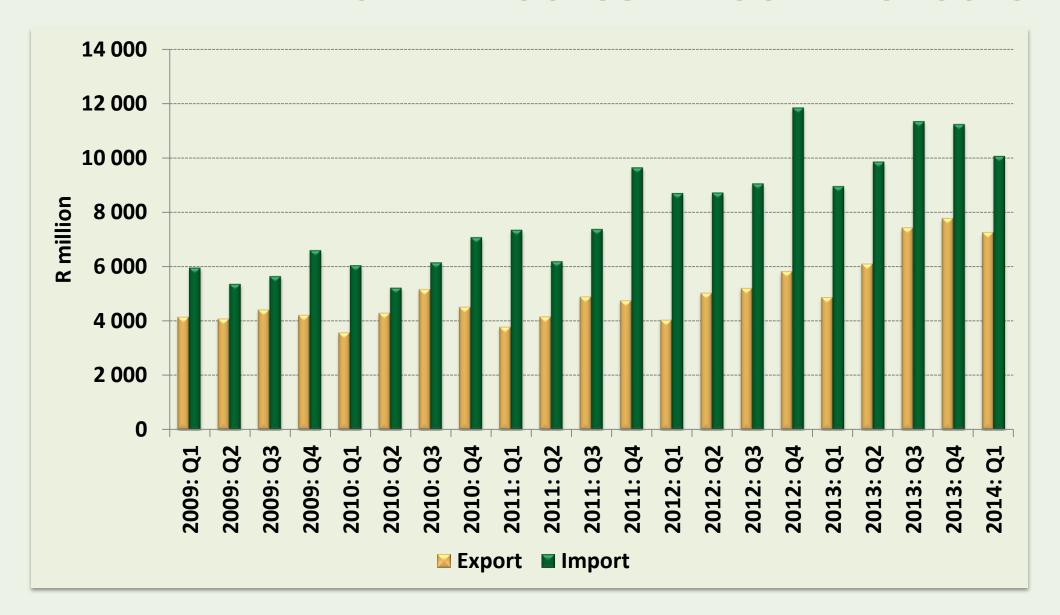


Soybean processing (BFAP)



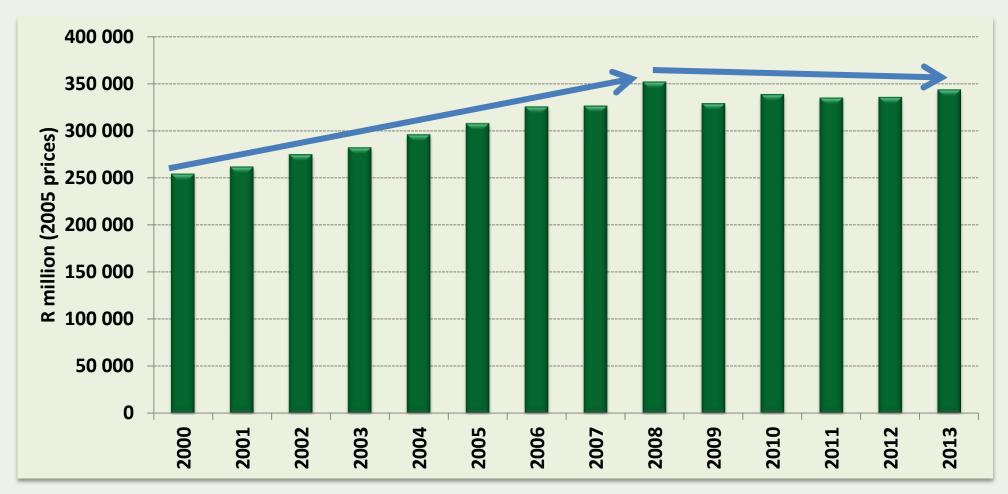


TRADE BALANCE IN PROCESSED FOOD PRODUCTS



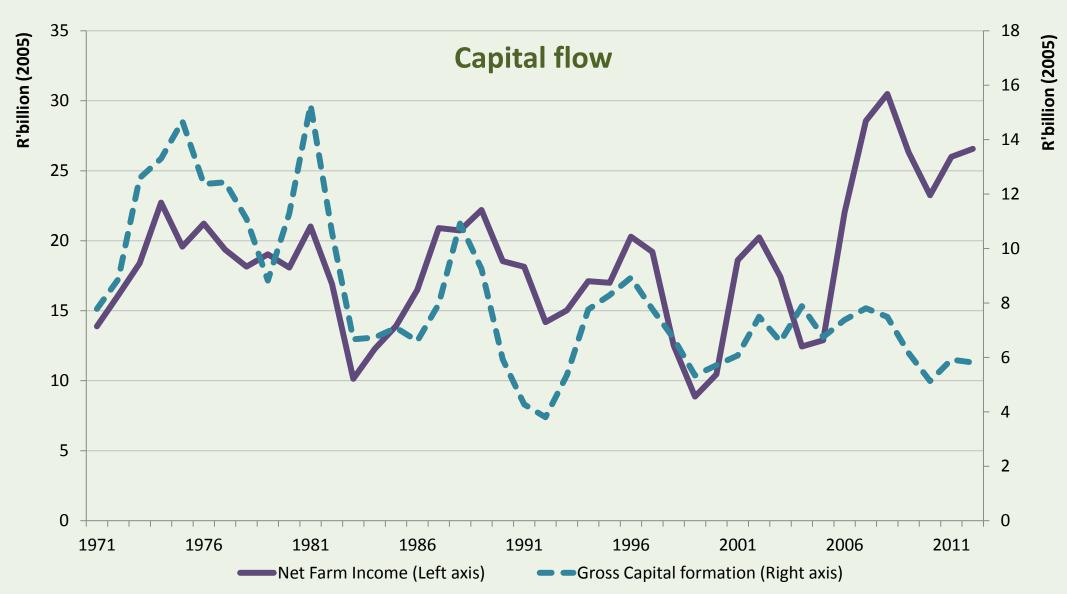


Output: Agro-processing





NFI vs GCF





Top 10 exports of SA agricultural exports to Netherlands

Hs code	Description	R' million	% share
Total	Agriculture Products	9 299.28	100.00
080610	Grapes	2 424.86	26.08
080510	Oranges	1 423.06	15.30
220421	Wine	633.96	6.82
080440	Avocados	616.02	6.62
080830	Pears	461.33	4.96
080520	Mandarins	378.56	4.07
080550	Lemons And Limes	325.02	3.50
080540	Grapefruit	284.68	3.06
080940	Plums	273.46	2.94
200929	Grapefruit Juice	161.16	1.73



Top 10 imports of SA agricultural products to Netherlands

HS code	Description	R' million	% share
Total	Agriculture Products	3 515.05	100.00
020714	Chicken Cuts	760.54	21.64
150790	Soybean Oil	500.14	14.23
230910	Dog And Cat Food	323.95	9.22
210690	Food Preparations	174.78	4.97
151211	Sunflower-Seed	140.26	3.99
220210	Waters	133.41	3.80
120991	Vegetable Seeds	115.31	3.28
210111	Coffee Extracts	103.56	2.95
230990	Animal Feed	78.46	2.23
040690	Cheese	74.79	2.13

Source: Global Trade Atlas, 2016

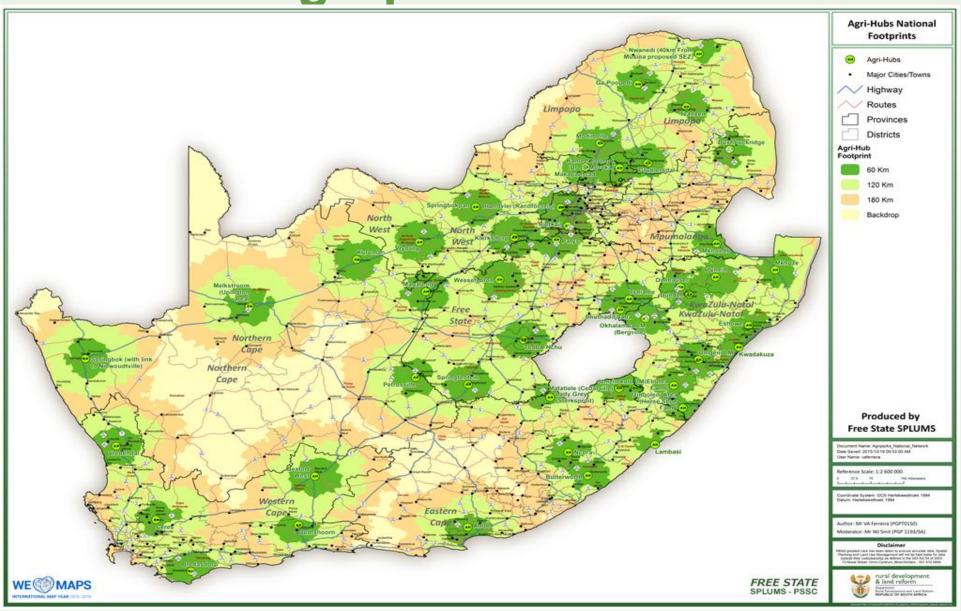


Investment opportunities (Agri-parks)

Sector	Sub -sector
Agro- processing	 Milling and baking industries Animal consumption (Ramping soybean processing) Human consumption (Staple food - milling facilities)
44 Agri-parks	Beverages - Fruit juices
	 High value novel "niche" products Sisal (Industrial products (automotive, paper, telephone cable, fuel and building material); Chicory (Fresh in salads, hot beverage, cereals); Pet-food (Wet and dry) Hibiscus (Hot beverage and pharmaceuticals



Agri-park sites



Agri-park sites

+1	PRO VIN CE	DISTRICT MUNICIPALITY NAME	Provincial Selected Agri-hub Sites
<u>4</u>	Eastern Cape	Alfred Nzo	Matatiele (Cedarville)
Ś		Amathole	Butterworth
ŗ		Cacadu	Addo
S		Chris Hani	Ncora
_		Joe Gqabi	Lady Grey (Sterkspruit)
⊇			
÷		O.R.Tambo	Lambasi
Ė			
90	Free State	Fezile Dabi	Parys
_		Lejweleputswa	Wesslesbron
a		Mangaung	Thabanchu
ਚੱ		Thabo	Tshiame (Harrismith)/
Ū		Mofutsanyane	Phuthadithaba
e		Khariep	Springfontein
S			
ø	Gauteng	Sedibeng	Rietkuil
$\overline{\mathbf{Q}}$		West Rand	Brandvlei (Randfontein)
vincial selected Agri-hub Sites (44 +1)			

	PRO VIN CE	DISTRICT MUNICIPALITY NAME	Provincial Selected Agri- hub Sites
	KwaZulu Natal	Amajuba	Danhauser
		iLembe	Kwadakuza
		Harry Gwala	Umzimkulu LM (Ebutha Farm)
			Izinqoleni Area (Horse Shoe Farm) & Ugu Fresh Produce
		Ugu	market
		UMgungundlovu	Umgeni LM
		Umkhanyakude	Mkhuze
		Umzinyathi	Dundee Okhalamba LM (Bergvillel
		Uthukela	etc)
		Uthungulu	Eshowe
1		Zululand	Vryheid
			,
	Limpopo	Capricorn	Ga-Poopedi
		Greater	
1		Sekhukhune	Groblersdal
		Mopani	Tzaneen
			Nwanedi (40km From
		Vhembe	Musina proposed SEZ)
		Waterberg	Modimolle
	Mpumalanga	Ehlanzeni	Bushbuckridge
		Gert Sibande	Mkhondo
			Kameel Poort A (Dr JS
		Nkangala	Moroka)

DISTRICT MUNICIPALITY NAME	Provincial Selected Agri-hub Sites
Bojanala	Makapanstad
Dr Kenneth Kaunda	Klerksdorp
Dr Ruth Segomotsi	
Mompat [*]	Vryburg
Ngaka Modiri	
Molema	Springbokpan
Frances Baard	Magareng
John Taolo	
Gaetsewe	Kuruman
	Springbok (with link to
Namakwa	Niewoudtville)
Pixley ka Seme	Petrusville
	Melkstroom (Upington
Z F M gcawu	area)
Cape Winelands	Ceres
Central Karoo	Beaufort West
Eden	Oudtshoorn
West Coast	Vredendal
Overberg	Bredasdorp
	MUNICIPALITY NAME Bojanala Dr Kenneth Kaunda Dr Ruth Segomotsi Mompat' Ngaka Modiri Molema Frances Baard John Taolo Gaetsewe Namakwa Pixley ka Seme ZF Mgcawu Cape Winelands Central Karoo Eden



Value proposition

- WHY invest and do business with South Africa?
- ✓ One of the most sophisticated, diverse and promising emerging markets globally;
- ✓ Leading economy and African power house;
- ✓ Strategically positioned on African continent with a market of more than 1 billion people;
- ✓ African continent with a GDP growth rate of >5% hence potential for growth;
- ✓ Political and macro-economic stability;
- ✓ Member of BRICS;
- ✓ Developed infrastructure;
- ✓ Sound democratic institutions, financial, legal system, ICT and competitive business system



Conclusion

- Considerable opportunity into South Africa;
- Gateway into Africa;
- Various incentive available
- Multi national company operating profitably in South Africa (Grolsh, Nestle, Neon.....)
- Market development critical in terms of public private partnerships
- Protection of investment enshrined in the constitution.



A TRULY BEAUTIFUL COUNTRY FOR EXPLORATION



Beautiful animals



TRULY RAINBOW NATION



More info about the forum

Directorate's website:







Search.



- ▶ Home ▶ About Us » ▶ Branches » ▶ Calendar ► Contact Us ▶ DAFF Youth ▶ Explore DAFF
- ▶ FAQs
- Links »
- Ministry
- News Room »
- Programmes
- ▶ Resource Centre
- Services »
- ▶ Tenders
- Vacancies

Quick Links



About Us | Policy and Strategy | Quarterly Publications | Quarterly Briefs | Annual Publications | Annual Briefs | Research Papers | Product Profiles | Agro-processing machinery and companies |Agro-processing Forum | Useful Links

Agro-processing Forum

Terms of Reference | Minutes of the meetings| Contacts

Terms of Reference

Terms of Reference National Agro-processing Forum 15 December 2014







Thank you http://www.daff.gov.za/

http://www.daff.gov.za/daffweb3/Branches/Economic-Development-Trade-Marketing/Product-Profiles

